

PRODUCT INFORMATION MODEL 0719 YUMI

© 2019 KURT BEIER & KATI QUINGER



Attention! Optionally different foam qualities in the backs available. See page 4-8



Functional back and armrests are completely foldable



...up to a comfortable relax lounger



Due to lateral seat adjustment arises a useful clipboard



© 2019 KURT BEIER & KATI QUINGER



YUMI: SPACIOUS LOUNGE ELEMENTS TO RELAX AND FEEL GOOD. COMFORTABLE FUNCTIONAL UPHOLSTERY WITH SOFT SEATING COMFORT ON A COVERED PLATEAU. SEATS LATERALLY ADJUSTABLE UP TO 40 cm (MANUALLY OR MOTOR-DRIVEN). ARM AND BACKREST CAN BE FOLDED DOWN COMPLETELY. OPTIONALLY WITH INTEGRATED WOODEN TABLE TOP. WOOD TYPE, COVERS (FABRIC/LEATHER) AND SEAM TYPE SELECTABLE.

Feet: Angular steel, powder-coated fine structure in black matt.

Height: 14 cm / Floor distance: 14 cm



Attention

The backs are offered in 2 foam qualities (soft and firm). The firm quality of back is analogous to the seating foam (seats are always firm quality) and the soft quality of back is analogous to the armrests (armrests are always soft quality). The firm quality is recommended if it is also used as lounger! Please specify with order!

Processing options of main seam / decorative seam												
	Plain seam	Lap seam	Raw edged	Moccasin seam extra charge	Twin seam extra charge	KR* (zipper piping) extra charge	Overcast seam extra charge	Piping	Two needle seam	Square seam extra charge		
				<×××	****		0.47 P.27 0.57 S. Inchirol. 20					
Fabric		х					х					
Leather		х	х									
Fur												

It is possible to order main seam or decorative seam either tone in tone like the colours of cover or in the contrasting colours white, nature, grey, rust and black. On request spezial colours possible.

Attention! The plateau is made with plain seam on leather and fabric!

	Wood variant	Veneer variants:				
	Steamed Oak	Natural oak	Oak	Oak	Oak	
	(dark puttied)	veneered and lacquered	white stained	veneered, grey stained and lacquered	veneered, black stained and lacquered	
Price group	FPG2	FPG1	FPG1	FPG1	FPG1	
Untreated	✓	Ø	Ø	Ø	Ø	
Oiled	*	Ø	Ø	Ø	Ø	
Lacquered	*	✓	✓	/	/	

Untreated wood gets its unique character due to the naturalnes. Colour or structure variations from the samples shown are standard and have to be accepted. The wood will get a desired patina overtime with daily use, which emphasizes the character of the wood. For further care please notice the general wood information. Puttied areas may have a different colour appearance depending on the surface. For example, dark putty can look lighter on untreated wood.

* = Available on request against processing surcharge

√ = Bullfrog recommendation and standard surface

These variants are not available

Feet:



Angular steel feet, powder-coated fine structure in black matt

^{*}Zipper piping: optionally in the colours black, red, nature or light grey.

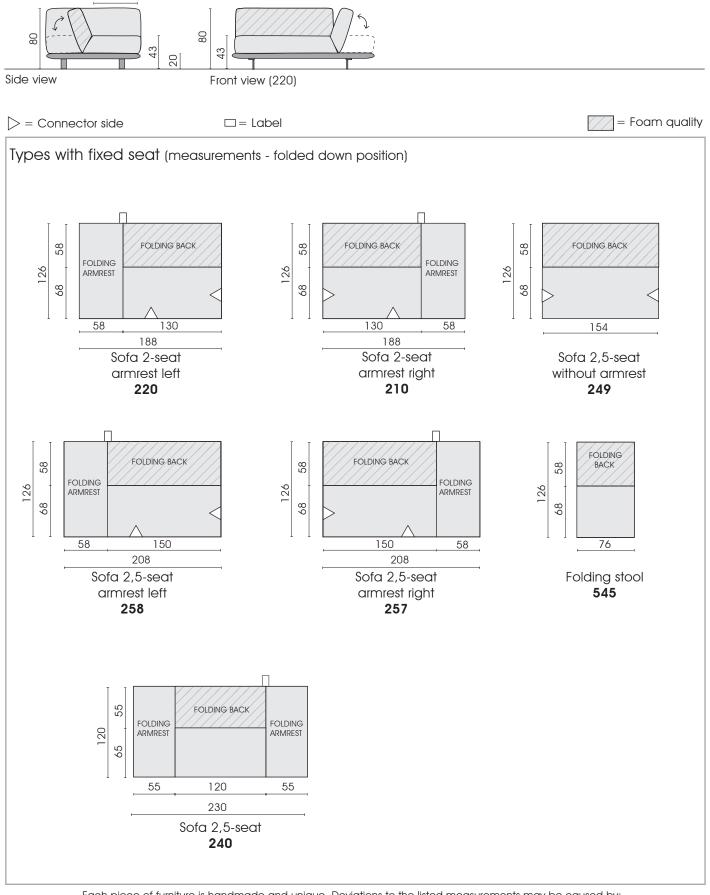


© 2019 KURT BEIER & KATI QUINGER

26.05.2021

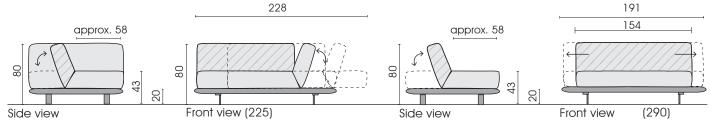


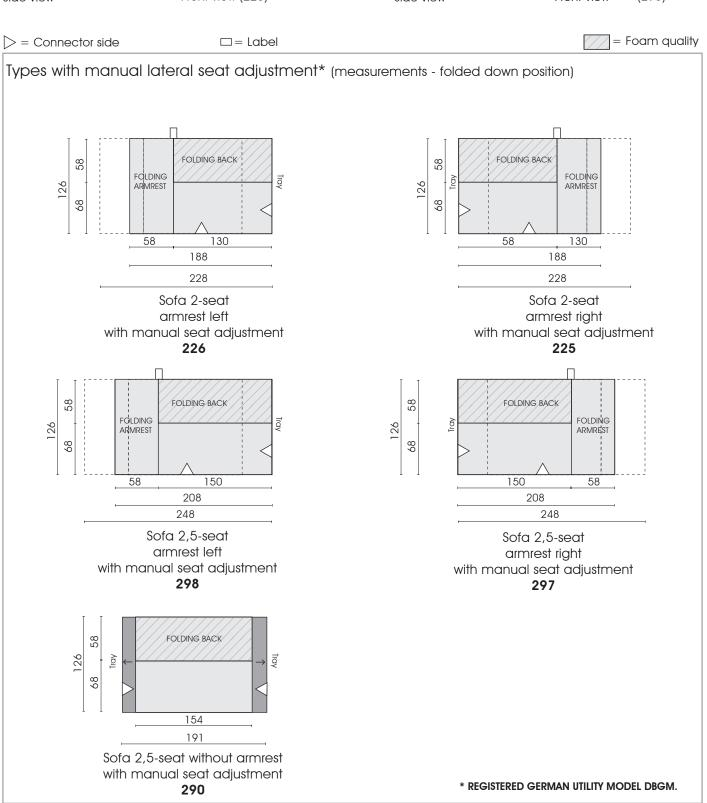
aprrox. 58



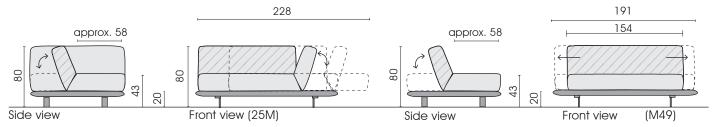


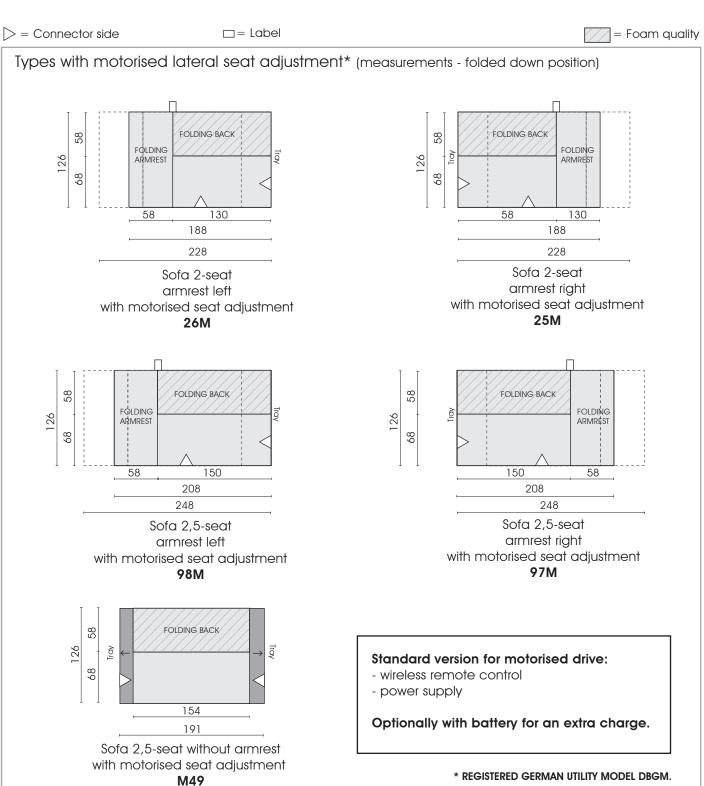






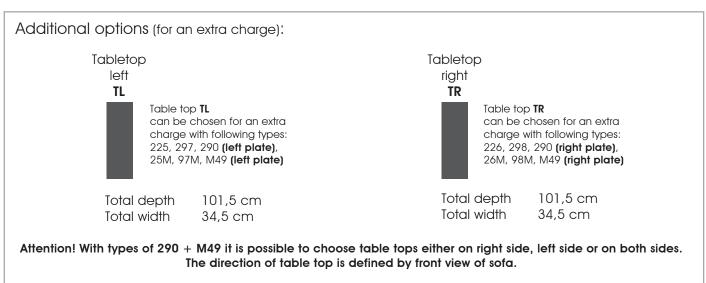





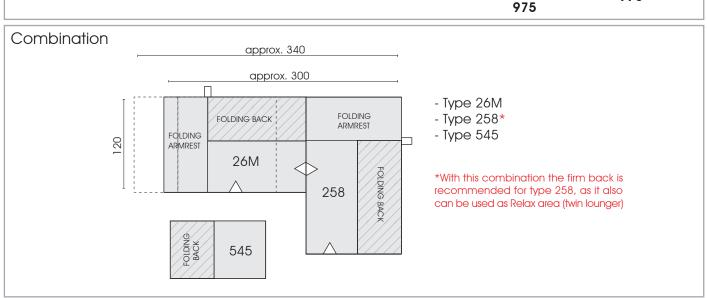












Typ 258




Attention!!! Foam quality of backs are selectable!

Backs: the foam quality is offered in soft and firm. Please specify desired foam quality with order!

Armrest: always processed with soft foam quality! **Seat:** always processed with firm foam quality!

Bullfrog recommends firm foam quality for backs, which are also used as relax area, so that seat as well as back have the same strength (see example below).



Typ 26M

FUNKI - how it works!



1. Take the cushion at its upper side and put the cushion on your knees with the zipper on the bottom. The seamless side faces you.



2. Move the upper part of the cushion towards yourself until the final position is reached.



3. Now you are able to move the upper part backwards until the upper part of the cushion will click into place in the zero position.



4. Now put the cushion in the preferred position (e.g. in the back, seamless side in front and zipper at the bottom). By pulling the upper part of the chushion towards yourself, you are now able to choose among 16 raster positions, however you like it.